

EDS DATA SHEET

Nail for fastening to steel



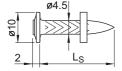


EDS Nail for fastening to steel

Product data

Dimensions

EDS_P10



Material specifications

Carbon steel shank:

EDS 19/22 HRC 55.0 Zinc coating: 10–25 µm

Recommended fastening tools

DX 76, DX 76 PTR



 For more details, please refer to EDS fastener program and to the chapter Accessories and consumables compatibility in the Direct Fastening Technology Manual (DFTM).

Approvals and certificates

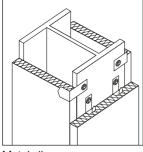
ICC (USA), ABS, LR, DNV-GL



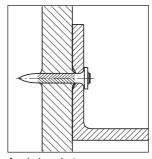
 Not all information presented in this product data sheet might be subject to approval/certificate content. Please refer to approval/certificate for further information.

Applications

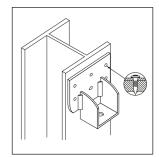
Example







Angle bracket



Mounting bracket



Performance data

Recommended loads (predominantly static)

Steel sheet fastening								
	EDS _ P10							
t _I [mm]	N _{rec} [kN]	V _{rec} [kN]						
0.75	1.1	1.5						
1.00	1.3	2.3						
1.25	1.7	3.2						
≥ 2.00	2.4	4.0						

- Recommended loads valid for steel sheet with minimum tensile strength ≥ 360 N/mm².
- For intermediate sheet thicknesses, use recommended load for next smaller thickness.
- ullet N_{rec} and V_{rec} include an overall safety factor of 3.0 applied to the characteristic test data. Static test: $N_{rec} = N_{test,k}/3.0$, $V_{rec} = V_{test,k}/3.0$

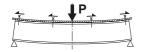
Forces of constraint

When fastening large pieces of steel, the possibility of shear loadings from forces of constraint should be considered. Avoid exceeding V_{rec} for the fastener shank!

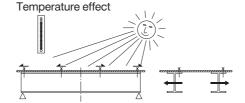




Deflection due to primary loading



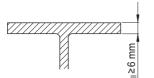






Application recommendation

Thickness of base material

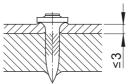


	t _{II} (mm)
EDS	≥6

Thickness of fastened material

$t_1 \le 3 \text{ mm}$


Steel fastened material ≤ 3 mm thick, usually deforms with the displaced base material to allow a tight fit between fastened steel and base material without predrilling.



Because conditions may vary, trial fastenings are recommended

$t_1 > 3 \text{ mm}$

Without pre-drilling: steel fastened material > 3 mm thick is too stiff to deform entirely with the displaced base material. The gap, which increases with increasing t_I, can result in bending moments being applied to the nail shank.

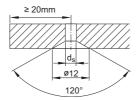


To prevent imposition of a moment on the shank of fastener, use three fasteners in a group.



With pre-drilling:

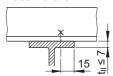
If a gap between the fastened part and the base material is unacceptable, the fastened part can be prepared with drilled holes.





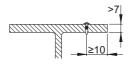
Spacing and edge distances (mm)

Base material

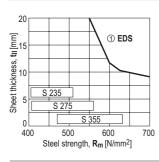


Fastened material





Application limits



① EDS with DX76 and DX 76 PTR

- Limit line valid for steel, $t_1 \le 3 \text{ mm}$
- For steel $t_l > 3$ mm and without pre-drilling, either make trial fastenings or adjust t_{ll} to $t_{ll} + t_l$ before using the chart.

Corrosion information



- The intended use only comprises fastenings which are not directly exposed to external weather conditions or moist atmospheres.
- For more details, please refer to following technical document: Hilti Corrosion Handbook.



Fastener program

Base material	Fix	ed i	mate	erial	thic	ckne	ess t	t _i [m	m]	Fastener	Item no.	L _s	h _{ET}	DX tools
thickness	≤1	2	3	5	6	7	8	9	13			[mm]	[mm]	
t _{II,min} ≥ 6 mm										EDS 19 P10	46554	19	12-17	DX 76,
										EDS 22 P10	46556	22	12-17	DX76PTR

■ recommended thickness

$$L_s = h_{ET} + t_l$$

Cartridge recommendation

Cartridges 6.8/18 M red or black

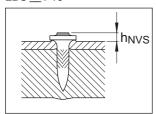


- Tool power level adjustment by setting tests on site.
- Start tool energy selection with lowest recommended tool power level.
- Correct according requirement from chapter quality assurance.

Quality assurance

Fastening inspection

EDS __ P10



 $h_{NVS} = 3.0-4.0 \text{ mm}$